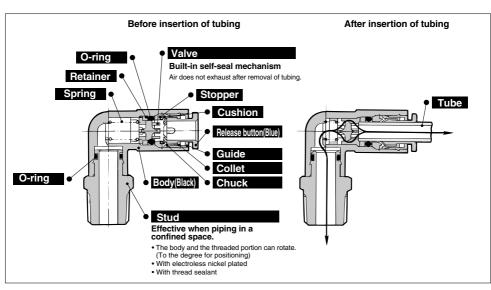
Self-seal Fittings KC Series





One-touch fitting (built-in self-seal mechanism) to prevent air exhaust when removing tube.

Best for multiple use areas when pressure cannot be shut down.

10 types are available.

Brass parts are electroless nickel plated.

Sealant is standard.



Applicable Tubing

<u> </u>	
Tubing material	Nylon, Soft nylon, Polyurethane
Tubing O.D.	ø4, ø6, ø8, ø10, ø12

Specifications

Fluid		Air			
Maximum operati	ng pressure	1 MPa			
Proof pressure		3 MPa			
Ambient and fluid	temperature	-5 to 60°C (No freezing)			
Thread	Mounting section	JIS B 0203 (Taper thread for piping) JIS B 0205 (Metric fine thread)			
	Nut section	JIS B 0205 (Metric fine thread)			
Seal on the threads (Standard)		With thread seal			
Brass parts surfa	ce treatment (Standard)	Electroless nickel plated			

Principal Parts Material

Body	C3604, PBT
Stud	C3604 (Thread portion)
Chuck, Spring	Stainless steel 304
Guide	Stainless steel 304, PBT
Collet, Release button	РОМ
Valve, Retainer	POM
Stopper	C3604, POM
Seal, O-ring	NBR
Gasket	Stainless steel 304, NBR

KQ2

KQB2

KM

KF

M H/DL

KC

KK

KK130

DM KDM

KB

KR KA

KQG2

KG

KFG2

MS KKA

KP

LQ

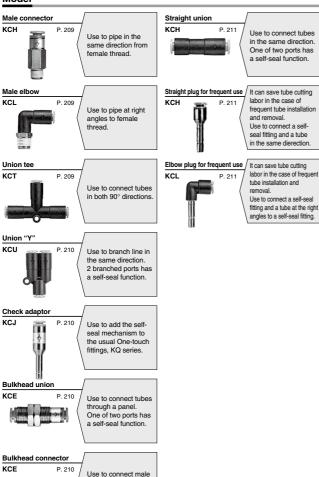
MQR

T

IDK

KC Series

Model



thead and tube through a panel.

Self-seal Fittings KC Series

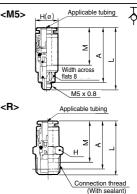
Male Connector: KCH

<m5></m5>	
	Ŷ
	Ţ



	Applicable tubing O.D. (mm)	Connection thread R M	Model	H (width across flats)	L	A *	М	(m	ve area m²) Urethane	Weight (g)	•
		M5 x 0.8	KCH04-M5	9.8	30.8	27.3	40	2.1	2.1		
	4	1/8	KCH04-01S	10	26.1	22.1	18	2.6	2.6	8	
		M5 x 0.8	KCH06-M5	11.8	32.4	28.9	19.5	2.4	2.4	10	
	6	1/8	KCH06-01S	12	37.4	33.4	19	6.8	6.8	16	
		1/4	KCH06-02S	14	28.9	22.9	19	0.0	0.6	14	
		1/8	KCH08-01S	4.4	42.4	38.4				20	
	8	1/4	KCH08-02S	14	45.7	39.7	21.5	16.2	13.1	27	
		3/8	KCH08-03S	17	34	27.5				25	
	10	1/4	KCH10-02S	17	50.5	44.5	24	25.6	20.4	34	•
	10	3/8	KCH10-03S	17	51.5	45	24	25.0	20.4	43	
	12	3/8	KCH12-03S	19	54.2	47.7	25.5	35.4	30.4	48	
12	1/2	KCH12-04S	22	41.6	33.6	20.0	55.4	30.4	41		

^{*} Reference dimensions after R thread installation.



KQ2

KQB2

KM KF

M H/DL L/LL

KC KK KK130

DM KDM

KB KR

KA

KQG2 KG

KFG2

MS

KKA

KΡ

LQ

MQR

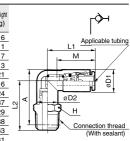
IDK

Male Elbow: KCL



·													
Applicable tubing	Connection thread R	Model	H (width across	ø D 1	ø D 2	L1	L2	A *	М	Effectiv (mr	n²)	Weight (g)	
O.D. (mm)	M		flats)							Nylon	Urethane	(3)	
4	M5 x 0.8	KCL04-M5	8	10.4	8	25.3	16.7	18.4	18	1.9	1.9	6	
-	1/8	KCL04-01S	10	10.4	10	25.5	22.1	24.2	10	2.3	2.3	11	
	M5 x 0.8	KCL06-M5	8		8	26.8	17.4	20.3	19.5	2.2	2.2	7	
6	1/8	KCL06-01S	12	12.8	12	28	24.2	27.5	19	6.2	6.2	13	
	1/4	KCL06-02S	14		12	20	28.6	29.5	19	0.2	6.2	21	
	1/8	KCL08-01S	14				26.2	30.7				16	
8	1/4	KCL08-02S	14	15.2	14	34.1	30.6	32.7	21.5	13.0	10.5	24	
	3/8	KCL08-03S	17				30	34.2				37	¢
10	1/4	KCL10-02S	17	18.5	17	38	33.4	37.2	24	19.5	16.5	29	
10	3/8	KCL10-03S	17	10.5	17	30	34.8	38.7	24	19.5	10.5	38	
12	3/8	KCL12-03S	22	20.9	20.9	40.7	39.2	44.3	25.5	24.8	21.3	63	
12	1/5	KCL12-04S	~~	20.9	20.9	40.7	42.3	45.7	25.5	24.0	21.3	81	

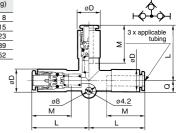
* Reference dimensions after R thread installation.



Union Tee: KCT



Applicable tubing	Model	ø D	L	Q	м	Effectiv (m)		Weight
O.D. (mm)						Nylon	Urethane	(g)
4	KCT04-00	10.4	28.6	5.3	18	2.8	2.8	8
6	KCT06-00	12.8	32.7	6.1	19	7.6	7.6	15
8	KCT08-00	15.2	39.2	7.1	21.5	13.7	11.1	23
10	KCT10-00	18.5	45.5	7.9	24	21.1	19.0	39
12	KCT12.00	20.0	10.2	8.6	25.5	28.3	2/13	E2



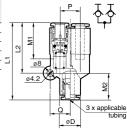
Click here for applicable color caps.

KC Series

Union "Y": KCU



Applicable tubing	Model	øD	L1	L2	P	Q	M1 M2 (mm²)		, ,		Weight (a)	
O.D. (mm)									Nylon	Urethane	(9)	
4	KCU04-00	10.4	43.1	27.3	10.4	10.6	18	16	3.7	3.7	8	
6	KCU06-00	12.8	48	31.2	12.8	12.5	19	17	10.0	10.0	14	
8	KCU08-00	15.2	57.6	38.9	15.2	14.7	21.5	18.5	21.7	15.1	22	
10	KCU10-00	18.5	65.2	44.9	18.5	17.1	24	21	33.3	25.6	37	
12	KCU12-00	20.9	70.1	48.8	20.9	19.1	25.5	22	48.9	38.7	49	

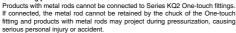


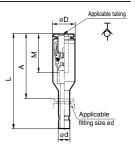
Check Adaptor: KCJ



Applicable tubing		Applicable fitting size		L	Α	М	(mm²)		Weight	
O.D. (mm)		ø d					Nylon	Urethane	(g)	
4	KCJ04-99	4	9.8	49.5	33.5	18	2.6	2.6	9	
6	KCJ06-99	6	11.8	54	37	19	6.8	6.8	13	
8	KCJ08-99	8	14	61	42.5	21.5	16.2	13.1	20	
10	KCJ10-99	10	17	70.4	49.4	24	25.6	20.4	33	
12	KCJ12-99	12	19	74.4	52.4	25.5	35.4	30.4	43	

Connecting products with metal rods

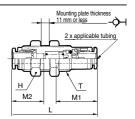




Bulkhead Union: KCE



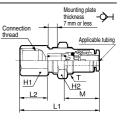
Applicable tubing O.D. (mm)	Model	T (M)	H (width across flats)	L	Mounting hole	М1	M2	Effectiv (mi Nylon	m²)	Weight (a)
4	KCE04-00	M12 x 1	14	42	13	18	16	2.6	2.6	21
6	KCE06-00	M14 x 1	17	45.5	15	19	17	6.8	6.8	30
8	KCE08-00	M16 x 1	19	52.5	17	21.5	18.5	16.2	13.1	39
10	KCE10-00	M20 x 1	24	59.5	21	24	21	25.6	20.4	84
12	KCE12-00	M22 x 1	27	63.2	23	25.5	22	35.4	30.4	115



Bulkhead Connector: KCE



Applicable tubing O.D. (mm)	Connection thread Rc	Model	T (M)		H2 (width across flats)	L1	L2	Mounting hole	M	Effectiv (m Nylon	m²)	Weight (a)
4	1/4	KCE04-02	M12 x 1	17	14	40.5	14.7	13	18	2.6	2.6	32
6	1/4	KCE06-02	M14 x 1	17	17	42.7	14.7	15	19	6.8	6.8	36
8	3/8	KCE08-03	M16 x 1	19	19	49.4	15	17	21.5	16.2	13.1	42
10	3/8	KCE10-03	M20 x 1	22	24	53.9	14.2	21	24	25.6	20.4	79
12	3/8	KCE12-03	M22 x 1	24	27	56.1	13.7	23	25.5	35.4	30.4	105



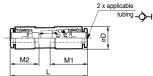
Click here for applicable color caps.

Self-seal Fittings **KC** Series

Straight Union: KCH



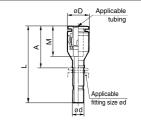
Applicable tubing	Model	øD	L	M1	M2		Effective area (mm²)	
O.D. (mm)						Nylon	Urethane	(g)
4	KCH04-00	10.4	42.1	18	16	2.6	2.6	5
6	KCH06-00	12.8	45.8	19	17	6.8	6.8	7
8	KCH08-00	15.2	52.8	21.5	18.5	16.2	13.1	10
10	KCH10-00	18.5	59.8	24	21	25.6	20.4	18
12	KCH12-00	20.9	63.5	25.5	22	35.4	30.4	24



Straight Plug for Frequent Use:KCH



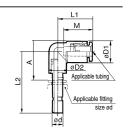
Applicable tubing	Model	Applicable fitting size	øD	L	A	М	Effectiv (m	Weight	
O.D. (mm)		ød					Nylon	Urethane	(g)
4	KCH04-99	4	9.8	40.6	22.6	16	5.6	4	5
6	KCH06-99	6	11.8	43.1	24.1	17	13.1	10.4	8
8	KCH08-99	8	14	46.7	25.2	18.5	26.1	18.0	11
10	KCH10-99	10	17	52.6	28.6	21	41.5	29.5	18
12	KCH12-99	12	19	54.9	29.4	22	58.3	46.1	24



Elbow Plug for Frequent Use: KCL



Applicable tubing O.D. (mm)		Applicable fitting size ø d		ø D2	L1	L2	A	M	Effectiv (m Nylon	11)	Weight (g)
4	KCL04-99	4	10.4	10	18	34.3	22.6	16	4.2	4.2	7
6	KCL06-99	6	12.8	10	20	36.5	24.1	17	11.4	9.0	8
8	KCL08-99	8	15.2	12	23	40.3	25.2	18.5	21.6	14.9	12
10	KCL10-99	10	18.5	17	26.5	44.3	28.6	21	35.2	25.0	25
12	KCL12-99	12	20.9	17	28.5	46.8	29.4	22	50.2	39.7	30



Click here for applicable color caps.

KQB2

KQ2

KM

KF

M H/DL L/LL

KC KK

KK130

DM

KDM KB

KR

KA KQG2

KG

KFG2 MS

KKA

KP LQ

MQR

IDK